

How can DMI help you?

- With standard web & paper reports
- ➤ With custom reports
- With advice on where to find and how to use management data

OFFICE of the PROVOST | UNIVERSITY OF ILLINOIS AT URBANA-CHAMPAIGN

Why be data-savvy?

- > To better manage your unit
- > To know what others know about you
- > To respond to inquiries
- > To avoid reinventing the wheel

Set a bookmark today: dmi.illinois.edu



UIUC Campus Profile

Ten years of data summarized by department, college and campus:

- Budgets & expenditures
- > FTE and headcount staff
- > Student enrollment
- Course enrollments & IUs
- > much much more!

/ Illucii, i	nucii more:
	OFFICE of the PROVOST UNIVERSITY OF ILLINOIS AT URBANA-CHAMPAIGN

UIUC Campus Profile -- Uses

- > Compare your unit to similar units on campus
- > Look at your unit over time

UIUC Campus Profile Types of Profiles Available

- Standard: Over 400 items
- Strategic:

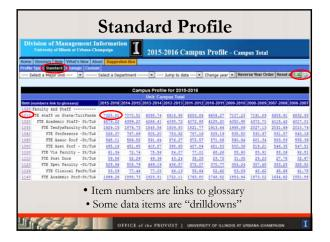
Campus-wide metrics

College/Unit-specific metrics

Dashboards

Custom: Over 800 items

OFFICE of the PROVOST | UNIVERSITY OF IL



Campus Profile Drilldowns

Any data item that appears to be a link is drillable

- > FTE: get staff lists with appointment info
- Expenditures: see details by fund and account
- > Students/degrees: counts by student program, breakouts by gender, race/ethnic, residency
- > IUs: breakout by section

OFFICE of the PROVOST | UNIVERSITY OF ILLINOIS AT URBANA

															В
Dept	Program (collcurr)	Degree	Major (curriculum name)	Concentration	Total	By Gender		By Residency		By Time		African American		A Am	
						м	F	IL Res	Non Res	Part	Full	All	м	F	All
1-257	10KV0439BALA	BALAS	Mathematics		1	0	1	1	0	0	1	0	0	0	0
1-257	10KV0439BSLA	BSLAS	Mathematics		320	184	136	289	31	4	316	13	7	6	43
1-257	10KV0461BSLA	BSLAS	Actuarial Science		245	166	79	200	45	3	242	6	3	3	37
1-257	10KV1438BSLA	BSLAS	Math & Computer Science		125	114	10	99	26	5	120	4	2	2	19
1-257	10KV3896BSLA	BSLAS	Mathematics	Graduate Preparation	1	1	0	1	0	0	1	0	0	0	0
1-257	10KV3897BSLA	BSLAS	Mathematics	Mathematics Teaching Option	26	11	15	26	0	0	26	0	0	0	2
1-257	10KV8037BSLA	BSLAS	Actuarial Science		4	1	3	3	1	0	4	0	0	0	1

Strategic Profiles

- > Campus-wide set of metrics organized by campus goals
- > College/Unit-specific goals, metrics for each goal, and targets for each metric
- > Charts available for many metrics

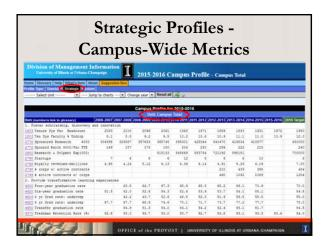
Strategic Profiles – Campus-Wide Metrics

Some campus-wide metrics are the same for all colleges/units

- Students
- Faculty
- Programs

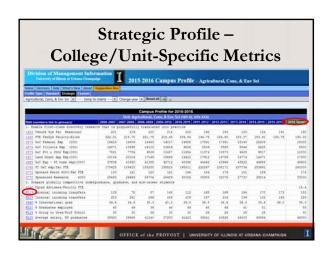
Selected items are graphed on Dashboard

OFFICE of the PROVOST | University of Illinois AT URBANA-CHAMPAIGN



Strategic Profile – College/Unit-Specific Metrics

- ➤ Organized by goals
- > Targets set by the college/unit
- ➤ Primarily college and major unit only













Course Information System

- □ Sections, IUs, Instructors by
 - > "Offering" department
 - internal reports (who is teaching, class size) AND external reports (IBHE cost study)
 - "Paying" department
 - internal reports (budget allocation, cost per IU, IU per FTE)
 - "Controlling" department
 - relates to crosslisted courses department sets up course and determines who gets 'offering credit'
- □ Data back to Fall 1987
- Accounts for renumberings, crosslistings, new subject names

OFFICE of the PROVOST | UNIVERSITY OF ILLINOIS AT URBANA-CH

Course Information System Example Reports

- > All courses for one year
- All years for one course
- > Selected courses and selected terms
- > All courses, all years for one faculty member
- ➤ Six Ten reports
 - > courses with enrollment <10 (100-400 level) or <6 (500+ level)
- Anomaly reports

OFFICE of the PROVOST | UNIVERSITY OF ILLINOIS AT URBANA

Other Resources for Managing the **Instructional Mission**

- > Student Enrollment Reports "Official" 10-day Enrollments
- Class Rosters for Instructors
- > Section Instructor List & Rosters for Staff

Information Resources for Managing your Students & Tuition Revenue

- Tuition, Waiver and Appointments System Tuition charges and waivers for undergraduate & graduate students enrolled in your unit by term. Includes residency, tuition schedule, range for each student, plus all waiver-generating appointments
- Tuition Waiver Policies Graduate College Handbook

OFFICE of the PROVOST | UNIVERSITY OF ILLINOIS AT URI

Who's Who at the UI: Departments and **Executive Officers**

- All departments in Urbana
- Executive Officers & Staff Contacts
- Staff directories
- URLs of each unit

OFFICE of the PROVOST | UNIVERSITY OF ILLINOIS AT URI

Information Resources for Managing the Research Mission

Proposal Data System

- ➤ Historical grant proposal data back to 1996
- > Does not include data from myResearch Portal
- > Searchable by:
 - -Investigator
- -Sponsor/agency
- -Dept or college
- -Keyword

Academic Analytics

- Online Faculty Scholarly Productivity Tool
- Provides comparative data for research universities
- Organized according to the National Center for Educational Statistics (NCES) Classification of Instructional Programs (CIP).
- Comparisons are available for broad taxonomy level, program level, department level and university level.

AA Activities

- Areas of research activity
 - book publications
 - journal article publications
 - journal article citations
 - conference proceedings
 - federal grants
 - professional honors and awards

OFFICE of the PROVOST | UNIVERSITY OF ILLINOIS AT US

AA Sources

- Example sources include, but are not limited to,
 - CrossRef
 - National Science Foundation
 - U.S. Department of Education
 - National Endowment for the Humanities
 - U.S. Department of Agriculture
 - Department of Energy

1	\cap
1	U

AA Timeframe

The 2014 database includes the following data

- Faculty: Academic Year 2014-2015
- Journal Articles: 2011 2014
- Citations: 2010 2014
- Conference Proceedings: 2011 2014
- Books: 2005 2014 - Grants: 2010 - 2014 - Awards: No Limit


AA Comparisons

- Select peers and variables for comparison purposes.
- Peers may be selected manually or by Institution Criteria
 - Sector, Region, State, AA Classification, Carnegie Classification, AAU Member Status and Land Grant Institution
- Raw data and visual representation of the data may be viewed online or downloaded into Excel or PDF.

OFFICE of the PROVOST | UNIVERSITY OF ILLINOIS AT URBANA-CH

AA Sample Visualization Sample Discipline: Psychology, General (144 programs)

•		



AA Faculty List

- Faculty lists by doctoral program and department are generated by DMI and verified by units.
- Lists include tenure-system and emeritus faculty who hold appointments, including zero-percent appointments, as of October 15.
- Faculty listed in two programs would be counted in each program but would be counted only once at the aggregate level.
- Included are academic departments and independent schools outside of colleges.
- Excluded are schools within colleges, centers and institutes.

OFFICE of the PROVOST UNIVERSITY OF ILLINOIS AT URBANA-CHAMPAIGN	į

AA at Illinois

- Illinois currently has access to aggregate data
- AA provides faculty details on a person-byperson basis; however, Illinois' subscription does not include access to this data.
- Access is granted to individuals in academic leadership positions on our campus

OFFICE of the PROVOST UNIVERSITY OF ILLINOIS AT URBANA-CHAMPAIGN	

Other Information Resources Available to Units

- Activity Reporting System (ARS)
 - > Salary Histories from FY89
 - > Cost Sharing Commitments
- Banner
- Decision Support
 - > Eddie/Business Objects
 - > Standard reports
 - > Point & click report generation
- > Enterprise Data Warehouse (EDW) for programmers

A Note on Data Quality

Garbage in → Garbage out

The data we work with originates in the departments. Please make sure your staff members know how important it is to verify the data are entered correctly.

OFFICE of the PROVOST | UNIVERSITY OF ILLINOIS AT URBANA-CHAMPAIGN

A Note on Data Security

As EO, you are responsible for the uses of data in your unit. Make sure your staff know and obey the policies and laws on data privacy, especially with student data (FERPA).

Towards A Data-Driven **Decision-Making Culture**

More and more, decisions on campus are driven by data. Take the time to understand the sources of data you have available and use them.

OFFICE of the PROVOST | UNIVERSITY OF ILLINOIS AT URB

Let DMI Help

Call (333-3551) or email (dmi@illinois.edu)

- > Navigation through our site
- > Understanding the data
- ➤ Where to find data
- Special reports needed

OFFICE of the PROVOST | UNIVERSITY OF ILLINOIS AT UR

22 Questions 22